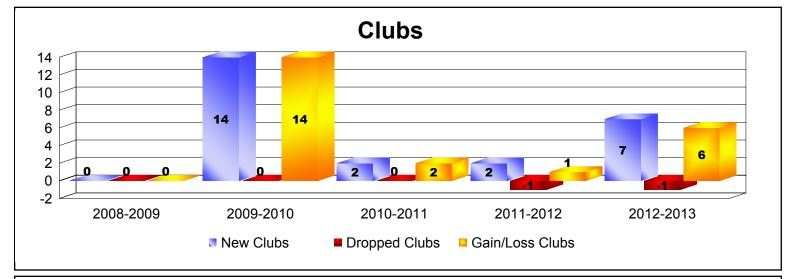
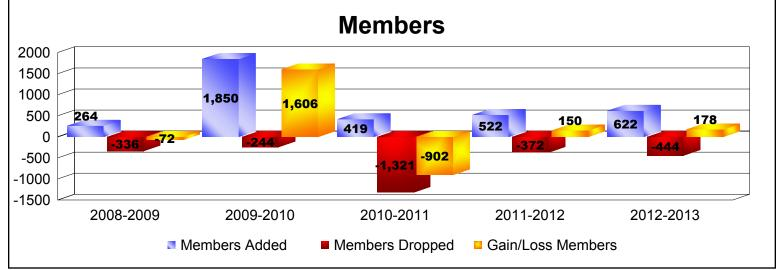
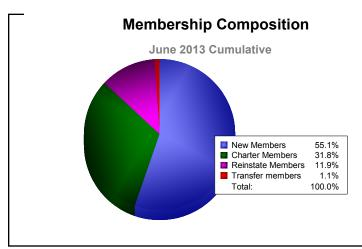
District 317 D

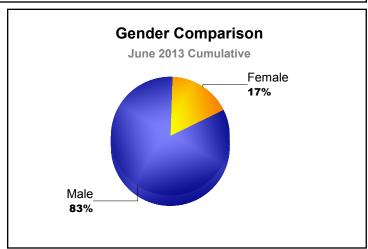
As of June 2013 Cumulative

Year	New Clubs	Dropped Clubs	Gain/ Loss Clubs	New Members	Charter Members	Reinstate Members	Transfer Members	Total Member Added	Total Members Dropped	Gain/ Loss Members
2008-2009	0	0	0	253	1	7	3	264	-336	-72
2009-2010	14	0	14	1409	423	15	3	1850	-244	1606
2010-2011	2	0	2	318	57	43	1	419	-1321	-902
2011-2012	2	-1	1	444	40	36	2	522	-372	150
2012-2013	7	-1	6	343	198	74	7	622	-444	178
Average	5	0	5	553	144	35	3	735	-543	192









MBR0065 Page 1 of 1 9/12/2013 11:19:25AM